
- CR Students will create a landscape painting
- PR Students will be able to identify and explain characteristics of a landscape by looking at foreground, middle ground and background
- RE Students will be able to evaluate their own artwork and others using a specific criteria
- CO Students will be able to develop a work of art that is based upon previous knowledge and is personal to them





John Frederick Kensett He went to Cheshire Academy and worked as an engraver. Third graders analyzed traditional landscape paintings by Cheshire native Kensett and compared them to Pop Art paintings by Lichtenstein and Alejos.

They painted their own realistic portrait of Cheshire and a pop art painting too. Here is a link for landscape painting at the New Britain Museum of Art. https://ink.nbmaa.org/collections/46816/19th-century-landscapes-a




MILLS FARM, TOBACCO GROWING, CANTON CENTER


1902?

- CR Students will create a landscape painting
- PR Students will be able to identify and explain characteristics of a landscape by looking at foreground, middle ground and background
- RE Students will be able to evaluate their own artwork and others using a specific criteria
- CO Students will be able to develop a work of art that is based upon previous knowledge and is personal to them





You may search CT digital archive for photos of farms in Connecticut. https://ctdigitalarchive.org/islandora/search/photos%20tobacco%20farms%20ct?page=3 https://ctdigitalarchive.org/islandora/search/photos%20tobacco%20farms%20ct?page=3 https://ctdigitalarchive.org/islandora/search/photos%20tobacco%20farms%20ct?page=3 https://ctdigitalarchive.org/islandora/search/photos%20tobacco%20farms%20ct?page=3 https://ctdigitalarchive.org/islandora/search/photos%20tobacco%20farms%20ct?page=3 https://ctdigitalarchive.org/islandora/search/photos%20tobacco%20farms%20ct?page=3



Shade grown tobacco Portland CT 1902



Old Lyme landscape, Lyman Allan Art Museum, CT


- CR Students will create a landscape painting
- PR Students will be able to identify and explain characteristics of a landscape by looking at foreground, middle ground and background
- RE Students will be able to evaluate their own artwork and others using a specific criteria
- CO Students will be able to develop a work of art that is based upon previous knowledge and is personal to them



Wilcox Farm, 1881, Lyman Allan Art Museum, CT



Weir's Orchard 1885, Wadsworth Atheneum, Hartford, CT



Road in the Land of Nod, Wadsworth Atheneum

- CR Students will create a landscape painting
- PR Students will be able to identify and explain characteristics of a landscape by looking at foreground, middle ground and background
- RE Students will be able to evaluate their own artwork and others using a specific criteria
- CO Students will be able to develop a work of art that is based upon previous knowledge and is personal to them



